RUCKUS<sup>®</sup>

Indoor Wi-Fi 6 8x8:8 Access Point with 5.9 GbpsData Rate



## **Benefits**

#### **Connect More Devices Simultaneously**

Improve device performance, by enabling more simultaneous device connections with built-in 12 spatial streams (8x8:8 in 5GHz, 4x4:4 in 2.4GHz), MU-MIMO and OFDMA technology.

### **Ultra-High-Density Performance**

Provides exceptional end-user experience within stadiums, large public venues, convention centers and school auditoriums with the RUCKUS® Ultra-High-Density Technology Suite.

#### **Enhanced Security**

Supports the latest Wi-Fi security standard,WPA3,for enhanced protection from man-in-the-middle attacks in the most secure way.

## **Multi-Gigabit Access Speeds**

Optimized multi-gigabit Wi-Fi performance delivered using built-in 5GbE/2.5GbE Ethernet ports to connect to multi-gigabit switches.

## **Device Management Options**

Manage the R850 with cloud, on premise physical/virtual appliances and control auto-provisioning for faster deployment and seamless firmware upgrades.

### **Better Mesh Networking**

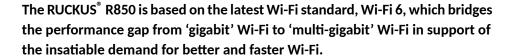
Minimize complexity by reducing expensive cabling with SmartMesh that dynamically creates self-forming, self-healing mesh networks.

## Converged Access Point

Eliminate siloed wireless networks with a unified platform that augments Wi-Fi with onboard BLE & Zigbee radios with the option to integrate other wireless technologies via the USB port.

#### More Than Wi-Fi

Support services beyond Wi-Fi with <u>RUCKUS IoT Suite</u>, <u>Cloudpath</u> security and onboarding software, <u>SPOT</u>Wi-Fi locationing engine, and <u>RUCKUS analytics</u>.



The RUCKUS R850 is our highest capacity dual-band, dual-concurrent Wi-Fi 6access point (AP) that supports 12 spatial streams (8x8:8 in 5GHz, 4x4:4 in 2.4GHz). The R850, with OFDMA, TWT and MU-MIMO capabilities, efficiently manages up to 1,024 client connections with increased capacity, improved coverage and performance in ultra-high dense environments. Furthermore, a 5 Gbps multi-gigabit Ethernet portmitigates backhaulcapacity bottlenecks.

Additionally, the R850 is IoT- and LTE-ready, and supports wireless standards beyond Wi-Fi in combination with the RUCKUS IoT Suite and our CBRS/OpenG modules.

The R850 addresses the increasing client demands in transit hubs, auditoriums, stadiums, conference centers, and other highly trafficked indoor spaces. It is the perfect choice for data-intensive streaming multimedia applications like 4K video transmissions, while supporting latency sensitive voice and data applications with stringent quality-of-service requirements.

The R850 when paired with the RUCKUS Ultra-High-Density Technology Suite found only in the RUCKUS Wi-Fi portfolio, dramatically improves network performance through a combination of patented wireless innovations and learning algorithms that includes:

- Airtime Decongestion: Increases average network throughput in heavily congested environments
- Transient Client Management: Reduces interference traffic from unconnected Wi-Fi devices
- BeamFlex® Antennas: Extended coverage and optimized throughput with patented multidirectional antennas and radio patterns

Whether you're deploying ten or ten thousand APs, the R850 is also easy to manage through our collection of on-premises or cloud-based management options.



Indoor Wi-Fi 6 8x8:8 Access Point with 5.9 GbpsData Rate

# Access Point Antenna Pattern

RUCKUS' BeamFlex+ adaptive antennas allow the R850 AP to dynamically choose among a host of antenna patterns (over 4,000 possible combinations) in real-time to establish the best possible connection with every device. This leads to:

- · Better Wi-Fi coverage
- · Reduced RF interference

Traditional omni-directional antennas, found in generic access points, oversaturate the environment by needlessly radiating RF signals in all directions. In contrast, theRUCKUS BeamFlex+ adaptive antenna directs the radio signals per-device on a packet by-packet basis to optimize Wi-Fi coverage and capacity in real-time to support high device density environments. BeamFlex+ operates without the need for device feedback and hence can benefit even devices using legacy standards.

Figure 1. Example of BeamFlex+ pattern

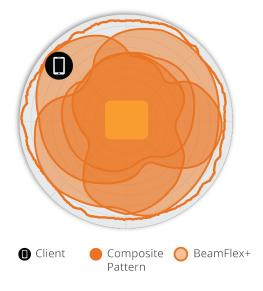


Figure 2. R850 2.4GHz Azimuth Antenna Patterns



Figure 3. R850 5GHz Azimuth Antenna Patterns



Figure 4. R850 2.4GHz Elevation Antenna Patterns

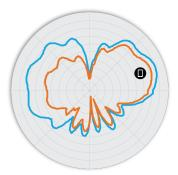
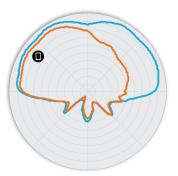


Figure 5. R850 5GHz Elevation Antenna Patterns



Note: The outer trace represents the composite RF footprint of all possible BeamFlex+ antenna patterns, while the inner trace represents one BeamFlex+ antenna pattern within the composite outer trace.

# Indoor Wi-Fi 6 8x8:8 Access Point with 5.9 GbpsData Rate

WI-FI	
Wi-Fi Standards	• IEEE 802.11a/b/g/n/ac/ax
Supported Rates	<ul> <li>802.11ax: 4 to 4800 Mbps</li> <li>802.11ac: 6.5 to 3467 Mbps</li> <li>802.11n: 6.5 to 600 Mbps</li> <li>802.11a/g: 6 to 54 Mbps</li> <li>802.11b: 1 to 11 Mbps</li> </ul>
Supported Channels	2.4GHz: 1-13     5GHz: 36-64, 100-144, 149-165
МІМО	8x8 MU-MIMO     8x8 SU-MIMO
Spatial Streams	8 MU-MIMO     8 SU-MIMO
Radio Chains and Streams	• 8x8:8
Channelization	• 20, 40, 80, 160 MHz
Modulation	OFDMA (up to 1024-QAM)
Security	WPA-PSK, WPA-TKIP, WPA2 AES, 802.11i, Dynamic PSK     WIPS/WIDS
Other Wi-Fi Features	<ul> <li>WMM, Power Save, TxBF, LDPC, STBC, 802.11r/k/vHotspot</li> <li>Hotspot 2.0</li> <li>Captive Portal</li> <li>WISPr</li> </ul>

RF	
Antenna Type	BeamFlex+ Adaptive Antennas with 4000+ unique antenna patterns     Horiziontal and Vertical polarization (PD-MRC)
Antenna Gain (max)	• Up to 2 dBi
Frequency Bands	<ul> <li>2.4 - 2.484 GHz</li> <li>5.17 - 5.33 GHZ</li> <li>5.49 - 5.71 GHz</li> <li>5.735 - 5.835 GHz</li> </ul>

.4GHZ RECEIVE SENSITIVITY							
HT20 HT40			40	VH	T20	VH.	Т40
MCS0	MCS7	MCS0	MCS7	MCS0	MCS7	MCS0	MCS7
-91	-73	-88	-70	-91	-73	-88	-70
HE20				HE	40		
MCS0	MCS7	MCS9	MCS11	MCS0	MCS7	MCS9	MCS11
-91	-73	-68	-62	-88	-70	-65	-59

5GHZ I	RECEIVE	SENSITI	VITY								
VHT20				VH	T40			VH	T80		
MCS0	MCS7	MCS8	MCS9	MCS0	MCS7	MCS8	MCS9	MCS0	MCS7	MCS8	MCS9
-91	-72	-69	_	-88	-69	_	-65	-85	-66	_	-62
	HE20				HE	40			HE	80	
MCS0	MCS7	MCS9	MCS11	MCS0	MCS7	MCS9	MCS11	MCS0	MCS7	MCS9	MCS11
-91	-72	-68	-62	-88	-69	-65	-59	-85	-66	-62	-56

2.4GHZ TX POWER TARGET (PER CHAIN)				
Rate	Pout (dBm) - Full Power	Pout (dBm) - 802.3at		
MCS0 HT20	20	20		
MCS7 HT20	16	16		
MCS8 VHT20	15	15		
MCS9 VHT40	14	14		
MCS11 HE40	12	12		

5GHZ TX POWER TARGET (PER CHAIN)				
Rate	Pout (dBm) - Full Power	Pout (dBm) - 802.3at		
MCS0 VHT20	22	22		
MCS7 VHT40, VHT80	16.5	16.5		
MCS9 VHT40, VHT80	15	15		
MCS11 HE20, HE40, HE80	12.5	12.5		

PERFORMANCE AND CAPACITY		
Peak PHY Rates	2.4GHz: 1.148 Gbps (11ax)     5GHz: 4.8 Gbps (11ax)	
Client Capacity	Up to 1024 clients per AP	
Simultaneous VoIP Clients	Up to 60 per AP	
SSID	Up to 16 per radio	

RUCKUS RADIO MANAGEMENT		
Antenna Optimization	BeamFlex+     PD-MRC	
Wi-Fi Channel Management	ChannelFly	
Client Density Management	<ul> <li>Band Balancing</li> <li>Client Load Balancing</li> <li>Airtime Fairness</li> <li>Airtime-based WLAN Prioritization</li> </ul>	
Queuing & Scheduling	SmartCast	
Mobility	SmartRoam	
Diagnostic Tools	Spectrum Analysis     SpeedFlex	
High Density Deployments (RF Innovations)	Perpacket Adaptive Power Adaptive Wi-Fi Cell Size Transient Client Management Airtime Decongestion	

# Indoor Wi-Fi 6 8x8:8 Access Point with 5.9 GbpsData Rate

NETWORKING		
Controller Platform Support	<ul><li>SmartZone</li><li>ZoneDirector</li><li>Standalone</li><li>Cloud</li><li>Unleashed</li></ul>	
Mesh	<ul> <li>SmartMesh<sup>™</sup> wireless meshing technology</li> </ul>	
IP	IPv4, IPv6	
VLAN	802.1Q     BSSID-based (16 BSSIDs / radio)     Port-based     Dynamic, per user based on RADIUS	
802.1x	Wired & wireless     Authenticator & Supplicant	
Tunnel	RuckusGRE, SoftGRE	
Policy Management Tools	Application Recognition and Control     Access Control Lists     Device Fingerprinting	
IoT Capable	Yes	

OTHER RADIO TECHNOLOGIES	
IoT	BLE, Zigbee

PHYSICAL INTERFACES	
Ethernet	<ul> <li>1x 1/2.5/5 Gbps port, RJ-45</li> <li>1x 10/100/1000 Mbps port, RJ-45</li> </ul>
USB	1 USB 2.0 port, Type A

PHYSICAL CHARACTERISTICS		
Physical Size	<ul> <li>22.19 x 24.96 x 6 cm</li> <li>8.74 x 9.83 x 2.36 in.</li> </ul>	
Weight	• 1.53 kg • 3.37 lbs	
Mounting	Wall, Acoustic ceiling, Desk     Secure Bracket (sold separately)	
Physical Security	Hidden Latching Mechanism	
Operating Temperature	• -0C (32F) to 50°C (122°F)	
Operating Humidity	Up to 95%, non-condensing	

POWER CONSUMPTION				
Mode	Power Consumption	System Configuration	Wi-Fi Radios	
DC Power, PoH, uPoE (Idle)	16.1W	5Gbps Ethernet Enabled     1Gbps Ethernet Enabled     USB Enabled (3W)     Zigbee/BLE Enabled (0.5W)	2.4GHz (4x4) Enabled 5GHz (8x8) Enabled (No Clients Associated)	
DC Power, PoH, uPoE (Max)	31.0W	5Gbps Ethernet Enabled     1Gbps Ethernet Enabled     USB Enabled (3W)     Zigbee/BLE Enabled (0.5W)	2.4GHz (4x4) Tx 20 dBm 5GHz (8x8) Tx 22 dBm	
802.3at (Mode 0)*	23.8W	<ul><li>5Gbps Ethernet Enabled</li><li>1Gbps Ethernet Enabled</li><li>USB Enabled (3W)</li><li>Zigbee/BLE Disabled</li></ul>	2.4GHz (4x4) Tx 20 dBm 5GHz (4x4) Tx 22 dBm	
802.3at (Mode 1)*	25.31W	<ul> <li>5Gbps Ethernet Enabled</li> <li>1Gbps Ethernet Disabled</li> <li>USB Disabled (3W)</li> <li>Zigbee/BLE Disabled</li> </ul>	2.4GHz (4x4) Tx 20 dBm 5GHz (8x8) Tx <b>20 dBm</b>	
802.3af (Not re- commended)	12.4W	<ul> <li>5Gbps &amp; 1Gbps Ethernet enabled</li> <li>USB Disabled</li> <li>Zigbee/BLE Disabled</li> </ul>	2.4GHz disabled 5GHz disabled	

<sup>\*</sup>For 802.3at Mode 0/Mode 1 details - please refer to R850 AP Release Notes.

CERTIFICATIONS AND COMPLIANCE		
Wi-Fi Alliance	<ul> <li>Wi-Fi CERTIFIED™ a, b, g, n, ac, ax</li> <li>Passpoint°</li> <li>Vantage</li> </ul>	
Standards Compliance	<ul> <li>EN 60950-1 Safety</li> <li>EN 60601-1-2 Medical</li> <li>EN 61000-4-2/3/5 Immunity</li> <li>EN 50121-1 Railway EMC</li> <li>EN 50121-4 Railway Immunity</li> <li>IEC 61373 Railway Shock &amp; Vibration</li> <li>EN 62311 Human Safety/RF Exposure</li> <li>UL 2043 Plenum</li> <li>WEEE &amp; ROHS</li> <li>ISTA 2A Transportation</li> </ul>	

SOFTWARE AND SERVICES		
Location Based Services	• SPoT	
Network Analytics	SmartCell Insight (SCI), Ruckus Analytics	
Security and Policy	Cloudpath	
IoT	Ruckus IoT Suite	

# Indoor Wi-Fi 6 8x8:8 Access Point with 5.9 GbpsData Rate

ORDERING INFORMATION		
901-R850-XX00	R850 dual-band (5GHz and 2.4GHz concurrent) 802.11ax wireless access point, Ultra-High Density performance, 12 spatial streams, adaptive antennas, PoE support. Includes adjustable acoustic drop ceiling bracket. Two Ethernet ports with 1GbE and 5Gbe. Does not include power adaptor	

PLEASE NOTE: When ordering Indoor APs, you must specify the destination region by indicating -US, -WW, or -Z2 instead of XX. When ordering PoE injectors or power supplies, you must specify the destination region by indicating -US, -EU, -AU, -BR, -CN, -IN, -JP, -KR, -SA, -UK, or -UN instead of -XX. For access points, -Z2 applies to the following countries: Algeria, Egypt, Israel, Morocco, Tunisia, and Vietnam.

OPTIONAL ACCESSORIES	
902-0180-XX00	PoE Injector (60W)
902-1170-XX00	• Power Supply (48V, 0.75A, 36W)
902-1180-XX00	Multigigabit PoE injector (2.5/5/10)-BaseT PoE port, 60W
902-0120-0000	Spare, Accessory Mounting Bracket

PLEASE NOTE: When ordering Indoor APs, you must specify the destination region by indicating -US, or -Winstead of XX. When ordering PoE injectors or power supplies, you must specify the destination region by indicating -US, -EU, -AU, -BR, -CN, -IN, -JP, -KR, -SA, -UK, or -UN instead of -XX.

CommScope pushes the boundaries of communications technology with game-changing ideas and ground-breaking discoveries that spark profound human achievement. We collaborate with our customers and partners to design, create and build the world's most advanced networks. It is our passion and commitment to identify the next opportunity and realize a better tomorrow. Discover more at commscope.com

# **COMMSCOPE®**

### commscope.com

Visit our website or contact your local CommScope representative for more information.

© 2021 CommScope, Inc. All rights reserved.

Unless otherwise noted, all trademarks identified by or or the registered trademarks, respectively, of CommScope, Inc. This document is for planning purposes only and is not intended to modify or supplement any specifications or warranties relating to CommScope products or services. CommScope is committed to the highest standards of business integrity and environmental sustainability with a number of CommScope's facilities across the globe certified in accordance with international standards, including ISO 9001, TL 9000, and ISO 14001.

Further information regarding CommScope's commitment can be found at <a href="https://www.commscope.com/About-Us/Corporate-Responsibility-and-Sustainability">www.commscope.com/About-Us/Corporate-Responsibility-and-Sustainability</a>.